Topic: "The cat is sitting by the fireplace" (prepositions)					
Instructor:	Level:	Age:	Number of	Length:	
			Students:		
Nate Lee	Intermediate	10	3	40min	

Materials:

Whiteboard, marker, projector, worksheets(3), A3 size papers(3), pictures in jpeg format(4), color pencils

Aims:

SWBAT list simple prepositions by doing worksheets

SWBAT use preposition by describing a scene while playing "Picture Dictation"

Language Skills:

Listening: Ss will listen to the classmates throughout the lesson, T instruction

Speaking: Ss will use sentences with prepositions while playing a game

Reading: Ss will read the question sentences in the worksheet Writing: Ss will write prepositions sentences in the worksheet

Language Systems:

Lexis: Fireplace, by, plate, lifesaver tube, bowl, snorkel

Function: Asking, answering Grammar: preposition

Discourse: discussing their own drawings

Assumptions:

Ss learned at, on, under, in front of, behind, next to, up and with

Anticipated Errors and Solutions:

Ss may not remember prepositions from last week

- Use the white board and list the prepositions learned from last week
- Post activities done from last week to remind Ss

References:

Worksheets (n.d.) In Eslpdf.com. Retrieved January 15th, 2016 from http://www.eslpdf.com

Worksheets (n.d.) In English Teachers. Retrieved January 15th, 2016 from

http://teachers.onlineenglishexpert.com/prepositions-of-place-english-lesson-plan-a1/

Notes:

Presen	Presentation: Review/Introduce new preposition		
Aims: In	Aims: Introduce a new preposition and review old ones Materials: Whiteboard, marker, projecto		Materials: Whiteboard, marker, projector, picture
			file on a computer
Time	Set Up	Student	Teacher
5min		Greet	Good morning Ss. How was your weekend?
			CCQ
			Last week we have learned preposition.
		Ss may answer	What is preposition?
			Yes, it is a word or group of words in a sentence.
			It shows direction, location or time.
			Today's topic is this picture.
			Can you tell me where the cat is?
		Ss may answer	
			Yes, "The cat sits by the fireplace."

Production: Picture Dictation


			And we have a new word today.
			What is it?
		Ss may answer	That's correct. The word, "by".
			Let's try to say it again with the preposition we
		Ss may answer (wait 20 sec)	learned last week.(wait for answer)
			"Next to" can be used to describe the scene
			correct?
			Then can the word "by" be used the same way as
		Ss may answer	"next to"?
			Yes, it can.
			Let's look at the picture tell me more using the
		Give free STT	preposition we learned from last week.
Notes:			p op on the control of the control o
Practice	: Workshee	t	,
Aims: Re	eview and pra	ctice new preposition while	Materials: Worksheets, whiteboard, marker
	rksheets		, , ,
doing wo	rksheets Set Up	Student	Teacher
doing wo			Teacher
doing wo			
doing wo			Teacher Good, you remember very well.
doing wo			Teacher Good, you remember very well. Let's review.
doing wo			Teacher Good, you remember very well.
doing wo			Teacher Good, you remember very well. Let's review. Instruction
doing wo			Teacher Good, you remember very well. Let's review. Instruction You will have a worksheet each
doing wo			Teacher Good, you remember very well. Let's review. Instruction You will have a worksheet each You can't ask your friend
doing wo			Teacher Good, you remember very well. Let's review. Instruction You will have a worksheet each You can't ask your friend Look at the board if you can't remember the
doing wo			Teacher Good, you remember very well. Let's review. Instruction You will have a worksheet each You can't ask your friend Look at the board if you can't remember the prepositions from last week
doing wo			Teacher Good, you remember very well. Let's review. Instruction You will have a worksheet each You can't ask your friend Look at the board if you can't remember the prepositions from last week You have about 5 minutes
doing wo			Teacher Good, you remember very well. Let's review. Instruction You will have a worksheet each You can't ask your friend Look at the board if you can't remember the prepositions from last week You have about 5 minutes When you finish raise your hand
doing wo		Student	Teacher Good, you remember very well. Let's review. Instruction You will have a worksheet each You can't ask your friend Look at the board if you can't remember the prepositions from last week You have about 5 minutes When you finish raise your hand ICQ
doing wo	Set Up	Student	Teacher Good, you remember very well. Let's review. Instruction You will have a worksheet each You can't ask your friend Look at the board if you can't remember the prepositions from last week You have about 5 minutes When you finish raise your hand ICQ Can you ask your friend for an answer?
doing wo	Set Up Pass out	Student	Teacher Good, you remember very well. Let's review. Instruction You will have a worksheet each You can't ask your friend Look at the board if you can't remember the prepositions from last week You have about 5 minutes When you finish raise your hand ICQ Can you ask your friend for an answer?
Time 6min	Set Up Pass out	Student	Teacher Good, you remember very well. Let's review. Instruction You will have a worksheet each You can't ask your friend Look at the board if you can't remember the prepositions from last week You have about 5 minutes When you finish raise your hand ICQ Can you ask your friend for an answer? Begin

Aims: Describe the illustration using preposition and draw from the description		= ' '	Materials: Whiteboard, marker, projector, paper, color pencil and a stopwatch	
Time	Set Up	Student	Teacher	
20min		Ss may answer	CCQ We will be playing a game called the Picture Dictation What is dictation?	
			Listening to someone and writing it down	
			What's our game called? How different do you think it will be from normal dictation?	
			Instruction You will sit facing the wall You may not look at the picture One person sit opposite He/she looks at the picture Describe the picture for 3min Other two draws on the paper given You may use color You can ask and repeat description Write "describer" on the paper and the name of the person next to it Write "drawer" and write the names of drawers on the paper You are one team. When finished, you may turn around and look at the picture. Compare and discuss the mistakes.	
			Different person describes the next picture	
		Ss may answer	ICQ Can the drawer draw for the team? How long must the describer describe?	
			Begin	
Notes:				
	oduction:		Materials: Whiteheard marker	
correctly	eck it the Ss h	nave learned the new preposition	Materials: Whiteboard, marker	

Time	Set Up	Student	Teacher
5min			Bring up a new picture on the wall
			ТТ
			Let's review everything we have learned today.
			Tell me prepositions that we used
		Ss may answer	
			CCQ
			What other way can you say "next to"?
			(Point at objects in class)
			Can you use "by" to describe the object I am
		Ss may answer	pointing at?
			Good job, you learned a new preposition today.
			See you tomorrow class.
Notes:			

PREPOSITIONS | Where is the cat? LEVEL: Beginner/Intermediate

Choose from the following prepositions: under, in front of, outside, on, in, between, across, next to, towards $\,$



1. The cat is _____ __ the table.



2. Is the cat No, the cat is inside.




3. The cat is ___ __ the car.



4. The cat is standing _ the two tables.



5. Is the cat behind the house? No, the cat is _ the house.



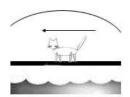
6. The cat is _ the table.



7. The cat is standing _____ the table.



8. The cat is walking _____ the table.



9. The cat is walking _____ the bridge.

PREPOSITIONS| Where is the cat?

ANSWERS:
1) on 2) outside 3) in 4) between 5) in front of 6) under 7) next to 8) toward 9) across

PREPOSITIONS | Mixed prepositions 1

Choose the best response for each question:

1. He's never ____ time. = He's always late. a) at b) on c) in

2. Will you be ____ home later? a) at b) on c) in

3. Which street did you park your car _____?

a) at b) on c) in

4. I'll see you _____ Friday. a) at b) on c) in

5. I'll see you _____ May. a) at b) on c) in

6. I met her _____ the party last week. a) at b) on c) in

7. Can you come by _____ 7? a) at b) on c) in

8. My brother doesn't live _____ the same neighborhood as me.

a) at b) on c) in

9. I haven't seen my cousin _____ three months.

a) at b) on c) in

10. I just heard that song _____ the radio.

a) at b) on c) in

PREPOSITIONS | Mixed prepositions 1

ANSWERS:1) b 2) a 3) b 4) b 5) c 6) a 7) a 8) c 9) c 10) b

There is another room, which is very bright, and very big. There is a big brown sofa. There is a table in front of the sofa. There are beautiful flowers on the table. Our big TV is on the wall in front of the table and sofa.

2. Put the words from the box in the correct column. There is more than one correct answer.


table plate bed cha	air bath desk TV sofa
kitchen	(E)
living-room	25
bed-room	

3. Read the text. Draw a picture of the room.

It's a very big room. There is a white board on the wall. There are many desks in the room. There is a chair behind each desk. There are big windows and it is very bright. There are textbooks, notebooks, and pens on the desks.

Practice:

1. Look at the picture. Finish the sentences.



- 1. A ball is the box.
- 2. There are flowers the TV.
- 3. There is a picture..... the wall.
- 4. There are flowers..... the table.
- 5. The sofa is the ball.
- 6. The table is the window.

